

February 6, 2023

EYE POPPER: India's capital expenditure has grown fourfold to ₹10 Trillion from ₹2.5 Trillion during of FY16BE to FY24BE, while the budget size MARKET ROUNDUP has only increased by 2.5 times during the same period.

### Exhibit 01: Recovery across the globe

Major Global Indices	Close	1M %	YTD %
NIFTY 50	17,854.0	-2.5%	-1.9%
DJI	33,926.0	2.8%	2.4%
NASDAQ	12,566.1	10.6%	15.7%
FTSE	7,901.0	4.3%	4.5%
DAX	15,476.4	8.7%	10.0%
CAC	7,233.9	10.3%	9.8%
NIKKEI 225	27,640.0	6.5%	7.0%
SHANGHAI COMPOSITE	3,263.4	5.4%	4.7%
HANGSENG	21,660.5	10.4%	7.5%

Exhibit 02: Broader Indian market remained in pressure

Indian Broader Market	Close	1M %	YTD %
NIFTY 500	14,962.4	-3.3%	-3.6%
NIFTY MIDCAP 100	30,378.1	-2.6%	-4.4%
NIFTY SMALLCAP 100	9,415.6	-2.4%	-3.9%

Exhibit 03: Sectors with exposure to Adani group saw correction

Sectoral Performance	Close	1M %	YTD %
AUTO	13,378.0	5.7%	5.6%
IT	30,597.6	3.9%	6.5%
FMCG	46,037.2	0.7%	4.2%
PHARMA	12,184.6	-1.9%	-2.9%
METAL	5,902.0	-3.4%	-14.3%
REALTY	405.9	-4.7%	-6.9%
MEDIA	1,848.4	-4.7%	-8.3%
PVT BANK	21,195.3	-5.2%	-3.7%
BANK	41,499.7	-5.4%	-3.9%
PSU BANK	3,888.6	-7.2%	-10.6%
ENERGY	22,638.4	-8.3%	-13.0%
OIL & GAS	7,220.8	-10.1%	-14.7%

Source: Ace Equity, Trading View, Prices as on Feb 03, 2023

# **Key Development**

Ahead of USA and China, **India has Implemented T+1** Settlement across the board.

# **Overview**

- Where is Our Participation in Global Rally?: Equity markets across the globe saw a resilient bounce back in a fresh CY month with leading gains from Nasdag 100 and DAX. However, Nifty 50, a strong athlete of last CY didn't participated much, its struggle of Dec. continued in Jan. and was fueled by Adani Saga towards end resulting a YTD knockdown of 1.9%. The FII's quantum & direction of trade hasn't changed as they sold Rs 41,464 Cr in Jan-23 itself (Highest in 6 months). DII's remained supportive with buying of Rs 33,411 Cr in same period.
- Growth gear is Still ONN: As expected, populist reforms didn't find place in budget. The foot on growth accelerator not just remained firmed rather pushed, capital expenditure at Rs 10 trn comprised 22% vs 19% earlier of total expenditure. In order to keep consumers healthy amid global headwinds, The deceleration in India CPI left headroom for Govt to propel consumption without impacting RBI's fights by incentivizing salaried class towards new regime of Tax slabs. With a positive surprise, The 10 yr G-sec cooled despite of 8% jump in fiscal deficit as the Market borrowings through G-sec route budgeted with 6% growth only. The F. Deficit pegged at 5.9% vs 6.4% earlier shows prudence in leverage.
- The Adani Saga: The group shares including recently acquired ones crashed Hindenberg massively post report/ Accusations. The release was made just before the opening of group's Rs 200 Bn FPO. On last day the FPO subscribed largely from UHNI bids, however group took decision to return the money on morality background as ADANIENT crashed as much as 35% on the very next day. Indices with Adani shares as constituents saw correction. We remains watchful on the happenings and await for things to get crystal clear.
- Q3 Results, How the 'Josh'?: As expected, earnings momentum in banks continued with some of banks hitting all time high NIM's, IT sector as well come up with better than expected reports with flat to cooling attrition rates,

- the slowdown impact is key watchful thing in this CY. Falling commodities post sharp moves reflected in FMCG's inventory with margins gains sequentially across sector. Automobile sales remained robust despite of price hikes suggest sustainability of the uptrend.
- Glance at Commodity Action: Bullions continued positive trend in Jan, Gold rallied 3.28% YTD & made a high of 58895, Silver remained sideways. In Base metal, Aluminum rallied 6.92%, copper, Zinc gained 7.38%, 6.69%, Nickel traded with 5.36% loss, and Lead lost 2.52% YTD. Natural gas corrected significantly by 46%, Crude oil remains below \$80/bbl.

# **Outlook Ahead**

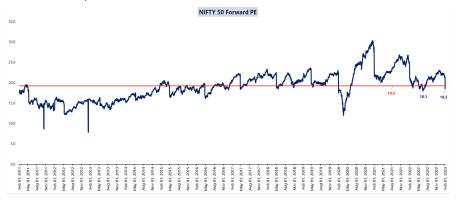
- No More Limelight on Rates & Inflation: CPI indices in India and USA taperedoff form recent highs, Pace of rate hikes witnessed reduction, bringing some assuagement to the markets. Both this events seem to be out of limelight for market as of now.
- Impact on Demand Remains Key Monitorable: Rate hikes remained prevalent in whole CY 2022, and the impact of the same on demand along with earnings downgrade remains key watchful for this CY2023.
- India's Premium over Emerging markets cools off: The staggering premium of Indian markets over FM saw correction as Indian markets consolidates where as EM saw rally in last 3 months. The correction in premium is a positive for Indian equities and could see resumption in FPI inflows, (exhibit: 07).
- **3 Positive Factors for Market Ahead:** Nifty 50 trading at 1 yr forward PE(x) of 18.5 lower than 12 yr median of 19.3. (Exhibit 04) and at -2.6 points discount to 10 yr median PE. We expect, slow rate hikes to volatility, <u>Backlog of Non-</u> curb participation in recent global rally along with correction in premium over EMs with reasonable forward valuations augurs well for accumulation at current juncture.



# **KEY CHARTS TO FOCUS ON...**

February 6, 2023

Exhibit 04 : Nifty 50 Forward PE(x)

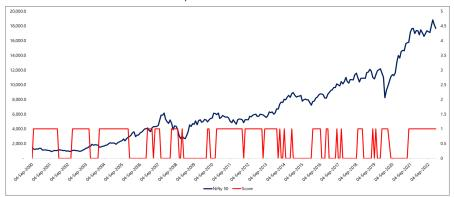


.....Nifty 50 Trading at 18.5(x) 1 yr forward PE, Below 12 yr median of 19.3(x).



Exhibit 05 : Valuation Score on Nifty

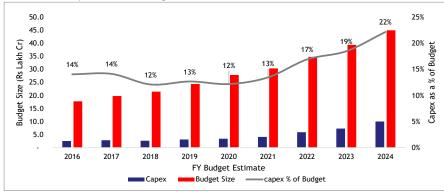
Source: NSE India, GEPL Capital Research



A Score based on Earnings and multiple indi-

cates reasonable valuations......

# Exhibit 06 : Capex as % of Budget



......Expenditure on capital account saw continues higher allocation post 2020.

Source: Budget at a Glance, GEPL Capital Research

India's Premium over Emerging Markets fall near Median, positive for FII Inflows......





# DISCLAIMER

### Disclaimer

We, Research Analyst of GEPL Capital, hereby certify that all of the views expressed in this research report accurately reflect our views about the subject issuer(s) or securities. We, also certify that no part of our compensation was, is, or will be directly or indirectly related to the specific recommendation(s) or view(s) in this report.

### Disclosure

This document has been prepared by Research Department of GEPL Capital Pvt. Ltd. (hereinafter referred to as GEPL Capital) and this report is for personal information of the selected recipient/s and does not construe to be any investment, recommendation, prospectus, offering circular or legal or taxation advice to you. This research report does not constitute an offer, invitation or inducement to invest in securities or other in vestments and GEPL Capital is not soliciting any action based upon it. This report is not for public distribution and has been furnished to you sole ly for your general information and should not be reproduced or redistributed to any other person in any form. This report does not constitute a personal recommendation or take into account the particular investment objectives, financial situations, or needs of individual clients. Before acting on any advice or recommendation in this material, investors should consider whether it is suitable for their particular circumstances and, if necessary, seek professional advice. The price and value of the investments referred to in this material and the income from them may go down as well as up, and investors may realize losses on any investments. Past performance is not a guide for future performance, future returns are not guaranteed and a loss of original capital may occur. GEPL Capital makes no representation or warranty, express or implied, as to, and does not accept any responsibility or liability or obligation with respect to, the fairness, accuracy, completeness or correctness of any information or up date information or opinions contained herein. All investments including Future and Options are involving risks and investor should exercise pru dence in making their investment decisions. The report should not be regarded by the recipients as a substitute for the exercise of their own judgment. Any opinions expressed in this report are subject to change without notice and may differ or be contrary to opinions expressed by other business areas or GEPL Capital as a result of using different assumptions and criteria. Foreign currency rates of exchange may adversely affect the value, price or income of any security or related instrument mentioned in this report. The information contained in this report has been obtained from sources that are considered to be reliable. However, GEPL Capital has not independently verified the accuracy or completeness of the same. Neither GEPL Capital nor any of its affiliates, its directors or its employees accepts any responsibility of whatsoever nature for the information, statements and opinion given, made available or expressed herein or for any omission therein. GEPL Capital and its affiliates and/or their offic ers, directors and employees may have similar position in any securities mentioned in this document (or in any related investment) and may from time to time add to or dispose of any such securities (or investment. GEPL Capital specifically prohibits the redistribution of this material in whole or in part without the written permission of GEPL Capital and GEPL Capital accepts no liability whatsoever for the actions of third parties in this regard. GEPL Capital or its director or its research analysts or its associates or his relatives and/or its affiliates and/or employees do not have actual/beneficial ownership of one per cent or more securities of the subject company at the end of the month immediately preceding the date of publication of the research report. Our sales people, traders, and other professionals or affiliates may provide oral or written market commen tary or trading strategies to our clients that reflect opinions that are contrary to the opinions expressed herein, and our proprietary trading and investing businesses may make investment decisions that are inconsistent with the recommendations expressed herein.

### Disclaimers in respect of jurisdiction

This report is not directed to, or intended for distribution to or use by, any person or entity who is a citizen or resident or located in any locality, state, country or other jurisdiction where such Distribution, publication, reproduction, availability or use would be contrary to law or regulation or what would subject GEPL Capital its affiliates to any registration or licensing requirement within such jurisdiction. If this report is inadvertent ly send or has reached any individual the same may be ignored and brought to the attention of the sender. This document may not be reproduced, distributed or published for any purposes without prior written approval of GEPL Capital.

### Analyst Certification

The views expressed in this research report reflect the personal views of the analyst(s) about the subject securities or issues. Compensation of our Research Analysts is not based on any specific merchant banking, investment banking or brokerage service transactions. Research Analysts of this report have not received any compensation from the companies mentioned in the report in the preceding twelve months.

GEPL Capital Private Limited is a SEBI registered Research Analyst entity bearing SEBI Reg. No. "INH000000081" under SEBI (Research Analysts) Regulations, 2014.

Reg./Corp. Office: D-21 Dhanraj Mahal, CSM Marg, Colaba, Mumbai 400 001 Contact No +91 22 66182400

SEBI Reg. No. NSE/NSEF&O/CD - INB230993934, INF230993934 & INE230993934. BSE/BSE F&O- INB010993934 & INF010993934, For more infor mation, visit us at: www.geplcapital.com

### Disclaimer:

Investments in securities market are subject to market risks, read all the related documents carefully before investing. Investors must make their own investment decisions based on their specific goals, financial position & risk appetite. The content provided herewith is purely for investor awareness on-